Column #	Column Name	Data Type	Description	Required / Not-required	Allowed Values
1	Row ID	Integer	A sequential number, unique for each row of	Required	Positive integers, 1 and
			data in each worksheet.csv. This will be used		higher
			to tie back reporting and status for your		
			loads.		
2	Customer ID	4-digit char	IF you upload a file with CustomerID and	Required ONLY if Customer ID	0000 through 9999
			DriverID as two separate columns:	and Driver ID are uploaded as	0 through 9999
			Exactly 4-digits in length, all numerals 0	separate columns.	
			through 9, leading zeros are significant. This		
			identifies a trucking company generally. If	IF Customer ID and Driver ID	
			value comes in the CSV as an integer (no	are combined in the same	
			leading zeros and less than 4 digits), Portal	column, they are to be found in	
			will zeros left-pad the CustomerID.	the Driver ID and so the	
				Customer ID column will need	
			IF you upload a file with CustomerID and	to be blank.	
			<b>DriverID in a single column:</b> The Customer		
			ID column must be blank.		
3	Driver ID	4-digit char	IF you have upload a file with CustomerID	Required	0000 through 9999
			and DriverID in a single column:		
		OR	Driver ID comprises both the customer and		0 through 9999
		5 . O !:	driver information. The driver portion is the		0.0
		5 to 8-digit	rightmost 4 characters of the string, and the		OR
		char	customer portion is the left-most characters		00004.1
			of the string. All combination customer-		00001 through
			driver numbers will be split at the 4-digit		99999999
			marker and have left-zero padded added (if		
			necessary) by the CSV upload programming.		
			IF you upload a file with CustomerID and		
			DriverID as two separate columns: DriverID		
			is exactly 4-digits in length, all numerals 0		
			through 9, leading zeros are significant. This		
			identifies a specific driver of a trucking		
			company.		
			Company.		
		1			

4	Ticket Number	Integer	This is typically a sequential integer, but the only requirement is that this value does not contribute to a duplicate situation described at page bottom below.	Required	1 through integer max
5	Lease Number	Integer	This is a 5- or 6-digit integer; For manual transactions, if sending in 99999 or 999999, care should be taken so that this value does not contribute to a duplicate situation described at page bottom below. Values less than 5-digits will be zero-padded and treated as OIL (in absence of OIL/GAS indicator).	Required	5- and 6-digit numbers  Cannot be zero (0).
6	Oil Gas	String	This is an indicator as to how the transaction ticket should be treated Gas vs. Oil. However, it is not required. If it is left blank, then the following rule applies: If the incoming Lease Number is <b>5-digits</b> long or shorter, the field will be coded as an <b>OIL</b> Lease. If Lease Number <b>is 6-digits</b> long, this field will be coded as a <b>GAS</b> lease.	Not required (value is not required, but the column in the CSV is required)	Allowed Values: G, Gas, gas, GAS, O, Oil, oil, OIL. Blanks are allowed.
7	RRC District	2-digit String OR Integer	This is a valid RRC District Number. If this is not supplied, the ticket will be uploaded with the default RRC District for the site as configured in the TankLogix Portal under the menu Disposals > Disposal Location Management for the specific site you are uploading tickets to. Leading zeros are significant; If any of the values: 1, 2, 3, 4, 5, 6, 8, or 9 are entered as integers, the Portal will translate them to: 01, 02, 03, 04, 05, 06, 08, and 09 two-digit strings respectively.	Not required (value is not required, but the column in the CSV is required)	Allowed values: 01, 1, 02, 2, 03, 3, 04, 4, 05, 5, 06, 6, 6E, 7B, 7C, 08, 8, 8A, 09, 9, 10 Leading zeros are significant.  Blanks are allowed.
8	Well Number	String	Valid RRC Well Number, associated with a specific Lease.	Not required (value is not required, but the column in the CSV is required)	Examples: 126

9	Produced Water	String	This value is used in the P18 and elsewhere to indicate produced water status	Required	107 65AW 162AW  Blanks are allowed. 1 (yes), 0 (no), Y, N, YES, NO, yes, no, y, n, T, F, TRUE, FALSE, true, and false are allowed. This field is required, so no blanks are allowed
10	Ticket Batch Tag	String 15-digit max length	This value is used as a tag/marker for any row or batch uploaded, in the event you want/need to search/filter the Ticket Management grid by a specific batch value. You can also delete an entire loaded manual batch using this qualifier (careful!) if you've uploaded something incorrectly that affects the entire batch.	Not required (value is not required, but the column in the CSV is required)	Examples:  A1123 123456789012345 A-33.1  Blanks are allowed.
11	Start Date/Time	DateTime Local Time	This must be a valid datetime format.  Preferred format is MM/DD/YYYY. With or without leading zeros in MM and DD. Local time (more on this later in this document)	Required	Examples: 06/05/2017 6/5/2017 2017-06-05 12:04:05.222 6/12/2017 19:36
12	Start Time	Time Local Time	This must be valid time format if supplied. Preferred format is hh:mm:ss in military time, or hh:mm:ss pm or hh:mm:ss am. This is not a required field. If omitted, the time portion will be 11:00 am UTC (which for central time is either 6:00 am or 5:00 am, depending on daylight savings / standard time). This is an overriding value. More on this below in full description. Local time (more on this later in this document)	Not required (value is not required, but the column in the CSV is required)	Examples:  12:05:00 am  18:14:00  05:10:00 AM  05:10:00 PM  19:05  Blanks are allowed.

13	Volume	Integer	Decimal values not allowed; Amount is in BBL (barrels). 0 not allowed. <b>Commas or</b>	Required	Examples:
			other formatting not allowed. Make sure		1, 100, 22333
			only integer type is in this column.		
					Zero (0) is not allowed.
					Commas not allowed.
14	Notes/Reference	String	25-character maximum string. Commas not	Not required (value is not	Example:
		25 char	allowed in the reference string.	required, but the column in the	Note about this ticket
		maximum		CSV is required). Commas are	
				NOT allowed in this string.	
15	Water Type	Integer	Enumerated list of integer values:	Not required (value is not	Allowed Values:
			<pre>0=Unidentified (default)</pre>	required, but the column in the	0,1,2,3,4,5,6,7, 8, or 9
			1=Pit	CSV is required). If no value	
			2=Flow Back	found, default will be:	Blanks/spaces are
			3=Produced	0 (unidentified).	allowed but will be
			4=Other		defaulted to 0
			5=Dirty Water		(unidentified).
			6=Fresh Water		, ,
			7=Mud		
			8=Pipeline		
			9=Scavenger		

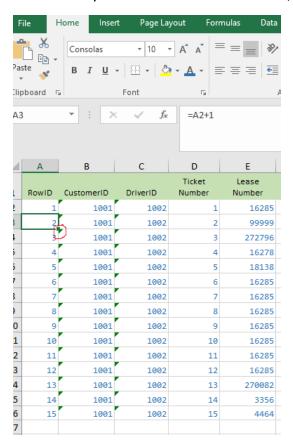
# Formatting Hints and Guidelines:

### **COMMAS**

Commas are not allowed in the .csv files, even though technically if surrounded by double quotes they are OK. However, in this specific CSV uploader, they are not allowed. Putting commas in any column (such as Notes, or formatting barrels with commas at the thousands place) will result in an column number error.

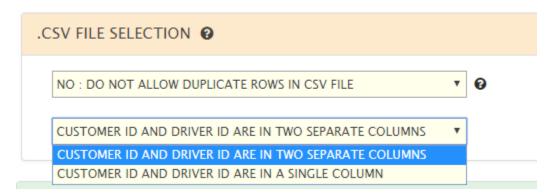
### **ROW ID:**

Place "1" in your first Row ID cell A1. Then, in cell below, place formula "=A2+1" and replicate down the A column:



### **CUSTOMER ID and DRIVER ID:**

Customer ID and Driver ID may be formatted as TEXT with leading zeros, or the CSV upload program will prepend leading zeros where necessary. These two pieces of data can come in as separate columns (with leading zeros or not), or as a combined column (all data is in the Driver ID column and Customer ID is blank). Part of the UI shows this dropdown box:



В	С
CustomerID	DriverID
25	0012
0025	12
9999	9999
89	8991
7	0001
5	1251
12	3456
123	4567
1234	5678
6	1
5	1251
12	3456
123	4567
1234	5678
0025	0012

**If you select Two Separate Columns**, here is a sample of what would be permissible in your .CSV file: (leading zeros may or may not be present in both the Customer ID column and the Driver ID Column).

В	С
CustomerID	DriverID
	250012
	00250012
	99999999
	898991
	70001
	51251
	123456
	1234567
	12345678
	60001
	51251
	123456
	1234567
	12345678
	00250012

If you select One Combined Column, here is a sample of what would be permissible: (leading zeros are always required for the right-most 4 characters representing the Driver info. The left-most 4 characters may or may not be zero leading). Customer ID must be blank. In a One Combine Column configuration, both Customer and Driver are always combined in the Driver ID column. If you have fewer than 8 characters in the Driver ID column, the default programming will left-pad all zeros to fill out to 8 characters. Then the left-most 4 will represent Customer ID, the right-most 4 Driver ID. So, for a value like 234, the programming would format this as 00000234 and assume customer id = 0000 and driver id = 0234.

#### TICKET NUMBER:

- Integer Type
- Leading zeros will be ignored
- Cannot be blanks

### **LEASE NUMBER:**

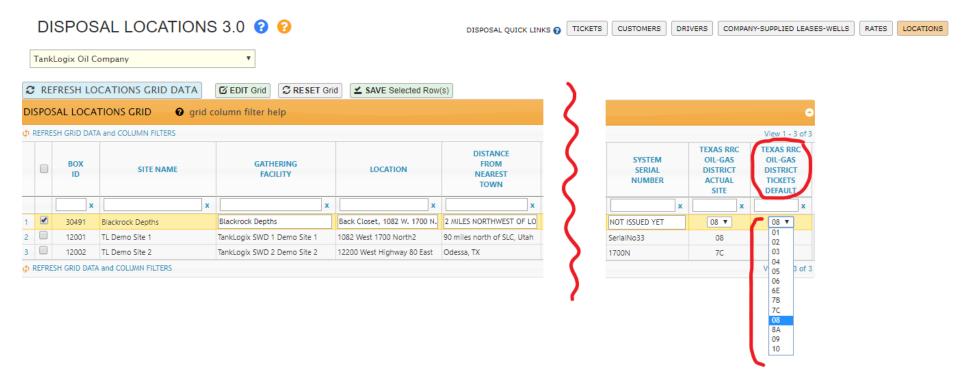
- Integer Type
- Leading zeros will be ignored on inputs, but eventually will be zero-padded (if necessary) by the programming inside to match up against the RRC values. Lease values within the RRC are zero-padded. The RRC provides a GAS/OIL markers for each record. Thus, 00001 and 000001 can potentially be two different types of leases the first OIL (5-digits) and second GAS (6-digits). If you supply a single digit, for example "1", the value will be coded as '00001' by the uploader program. It could then possibly be a recognized lease in the RRC tables © Other possibilities several customers choose may be 99999, or 999999, or other derivations of 9's. Since the lease number is considered in what constitutes a "duplicate lease", you will want to choose carefully what arbitrary value you use for Lease Number.
- Length cannot be greater than 6
- If length is less than 5, the OIL/GAS marker will be used to determine the lease type.
- If length is less than 5 and no OIL/GAS marker is supplied in manual spreadsheet, then transaction will be coded as OIL.
- Cannot be zero (0).

## OIL / GAS:

- String Type
- Although not technically required, this indicator is the surest way to ensure that lease types are properly coded; apart from this, we go through the logic described in LEASE NUMBER description.

#### RRC DISTRICT:

- String Type (must be valid code if supplied)
- In the case of the leading zero values (01, 02, 03, 04, 05, 06, 08, and 09): If the leading zero is omitted in the CSV, the Portal will pad-prefix 1, 2, 3, 4, 5, 6, 8, or 9 with a leading zero. The final results of any RRC District is a two-digit string.
- If RRC District is not supplied, the entire batch will be coded with the default value listed for the specific site being uploaded to. This is found (and can be edited) in Portal Menu at Disposals > Locations 3.0

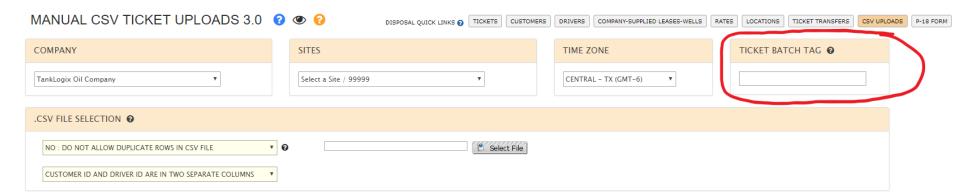


#### WELL NUMBER:

- String Type
- Used to further distinguish a lease and more finely define where water has come from. Not currently in full use in Portal, but the placeholder field is required to be in the worksheet and plumbed for future use.

#### **TICKET BATCH TAG:**

- String Type (15-digits maximum length)
- Used to mark or tag a batch (optional) from a .CSV load. In the load page of the Portal, there is allowance to use a global Batch Tag to
  distinguish a load. This ticket batch tag can be used for search/filter on the Ticket Management grid, and can be used in both Bulk Editing
  and Bulk Delete (for example, you may remove/delete an entire loaded batch if something is found incorrect with it, fix your .CSV file, and
  reload.
- The Ticket Batch Tag (if supplied in the web page) will be globally applied to all rows in the CSV batch; however, if there is a value in the individual Ticket Batch Tag CSV rows, that value will override the global value highlighted in red:



#### START DATE and START TIME:

The Start Date is required; the Start Time is optional.

- The **Start Date/Time** must be a valid datetime format. Examples may include the following. As you can see, either just the Date or both DateTime formats can be used in this field.
  - 06/05/2017

- 0 6/5/2017
- 0 2017-06-05 12:04:05.222
- o 6/12/2017 19:36
- The **Start Time** must be a valid time format if supplied (this is optional). Examples may include the following:
  - o 12:05:00 am
  - 0 18:14:00
  - o 05:10:00 AM
  - o 05:10:00 PM
  - o 19:05
- The **Start Time** is an overriding TIME value. If populated, it will be used to form the TIME portion of the **Start Date/Time** field.
  - O If Start Time is left blank, then the original TIME component of Start Date/Time will be preserved and used
  - O If there is no TIME component found in **Start Date/Time** AND if there are blank values in **Start Time**, then the Portal will supply a default Start Time

#### WATER TYPE:

The Water Type value is not required; If it is left blank, a zero (0) will be supplied by the loading program.

- Valid values (integer enumeration) are:
  - 0=Unidentified (default)
  - 1=Pit
  - o 2=Flow Back
  - o 3=Produced
  - o 4=Other
  - 5=Dirty Water
  - o 6=Fresh Water
  - o 7=Mud
  - o 8=Pipeline
  - o 9=Scavenger

## Required and Non-Required Fields Note:

Although some columns/fields are required and others non-required, the presence of ALL the 15 columns in the worksheet/spreadsheet/CSV file is required. If any column is missing, the file load will fail.

### Partial CSV Loads:

A .CSV file will **not** be partially loaded. It will only load after ALL rows have been checked for adhering to all formatting rules.

# CustomerID and DriverID that are not a full 4-digit Value:

If a customer ID or driver ID has a value with leading zeros, for example, "0025", and if that value comes in the CSV as "25", the Portal will left zero-pad these two fields, and allow to load without error.

# Transactions Ticket Duplicates Definition:

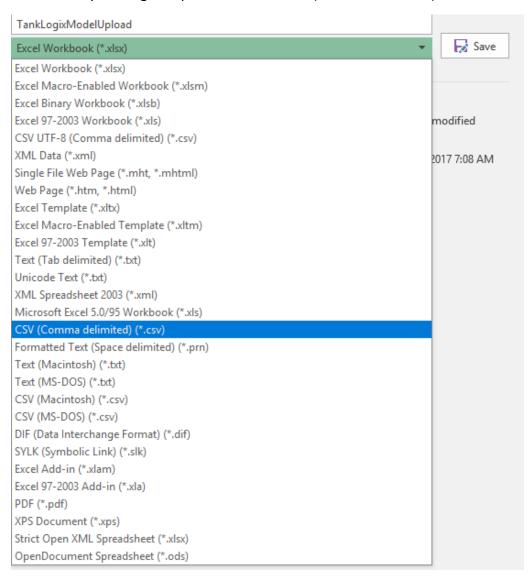
The combination of **Ticket Number** + **Lease Number** + **Oil/Gas** + **Produced Water** + **Start Date** + **Volume** is compared 1) within the incoming file itself, and 2) against the already-loaded transactions for the existing site. The assumption is that the same ticket number will not be used twice in the same day.

If duplicates are found in either of these two scenarios, the file load will be aborted as an error and not be loaded until correction are made. Exact reasons will be formatted into the email of record of the submitting TankLogix Portal user and sent. The status on the web page will also reflect the status of the load, whether pending, or errors found, or completed successfully.

Although some fields are listed at "Not Required", only the values are not required; the spreadsheet column / CSV *is always required*. Thus, each csv file will have exactly fifteen (15) columns.

## Saving CSV file from Other Formats (.xlsx or google sheets, etc.):

Please save your original spreadsheet as a CSV(comma delimited) file:



After the save, if you opened up this .CSV file in a text editor, it would look like this:

```
TankLogixModelUpload.csv
RowID, CustomerID , DriverID, Ticket Number, Lease Number, OIL/GAS, RRC District, Well Number, Produced Water, Ticket Batch Tag, Start Date, Start Time, Volume (BBL), Notes, WaterType
1,1001,1002,1,16285,G,1,1053,1,12345,7/3/2017 0:00,11:00:00 AM,150,A note on this ticket,
2,1001,1002,2,99999,GAS,2,73W,1,A-223,7/3/2017 0:00,1:00:00 PM,130,,0
3,1001,1002,3,272796,0,3,4,1,,7/3/2017 0:00,1:00:00 PM,130,Another note here,1
4,1001,1002,4,16278,OIL,4,11,0,,7/3/2017 0:00,1:00:00 PM,80,,2
5,1001,1002,5,18138,o,5,124,Y,,7/3/2017 0:00,1:00:00 PM,110,,3
6,1001,1002,6,16285,0,6,122,N,,7/3/2017 0:00,11:00:00 PM,145,,4
7,1001,1002,7,16285,0,6E,105,yes,,7/3/2017 0:00,1:00:00 PM,145,,5
8,1001,1002,8,16285,o,7B,121,no,,7/3/2017 0:00,,122,,6
9,1001,1002,9,16285,o,7C,106,no,,7/3/2017,19:23,145,,7
10,1,1,10,16285,o,8,125W,no,,7/3/2017,,145,a note here,8
11,1,2,11,16285,,8A,126,n,,7/3/2017,,145,,9
12,1,1002,12,16285,,9,107,no,,7/3/2017,,145,,
13,1001,2,13,270082,,10,65AW,no,,7/3/2017,,110,A final note,
14,3,4,14,3356,G,1,162AW,no,,7/3/2017,,20,,1
15,1001,1002,15,4464,,,,no,,7/3/2017 11:00,,21,,4
```

You can see the 15 placeholding columns, even though some are blanks. With the 15 columns, there should be 14 separating commas acting as column delimiters.

### **BLANK ROWS:**

If any blank rows are encountered (typically seen as 14 commas ,,,,,,,,,,,), these rows will be discarded.

# LOCAL DateTime vs. Required and Non-Required Fields Note:

Although some columns/fields are required and others non-required, the presence of ALL the 15 columns in the worksheet/spreadsheet/CSV file is required. If any column is missing, the file load will fail.